

Character Building
UNIVERSITY

Submission date: 31-May-2023 03:15PM (UTC+0700)

Submission ID: 2105863988

File name: 6._Proceding_2019a_for_turnitin.pdf (513.25K)

Word count: 3389 Character count: 17937

Development of Web-Based Learning Media in The Research Methodology Course in The Department of Electrical Engineering Medan State University

Abdul Muin Sibuea¹, Mohammad Amin², and Joni Syafrin Rambey³

Fakultas Teknik, Universitas Negeri Medan^{1,2,3}

Abstract. This research aims to determine the development of web-based media in the Research Methodology course in the Departm 21 of Electrical Engineering Education, Faculty of Engineering, Medan State University. The type of research was research and development (R&D) 28 ers to Borg and Gall, and combines with learning development model of Dick and Carey. The subjects in this study were 47 students 33 he Department of Electrical Engineering Education class of 2017. The instrument used was in the form of a questionnaire and consisted of 4 instruments, namely validation instruments for media experts, validation instruments for design experts, validation instruments for material experts, and product trial instruments for students. The validation instrument for media experts contains 27 indicators that are classified into 5 aspects of assessment namely Guidelines and Information, Web Operations, Media Systematics, Media Aesthetics, and Principles of Web Form Variety. The validation instrument for design experts contains 18 indicators that are classified into 5 aspects of assessment, namely Appropriateness of Design, Attractiveness of Physical Appearance, Format Suitability, Presentation with Target Characteristics, and Clarity of Material Exposure. The validation instrument for material experts contains 20 indicators that are classified into 2 aspects namely Content Feasibility and Presentation Feasibility. The product trial instrument for students contains 33 indicators that are classified into 5 aspects, namely Guidelines and Information, Media Materials, Evaluations, Design and Facilities of Media and 15 lagogical Effects. Research data obtained from questionnaires that have been filled out by media experts, design experts, material experts and students are formulated into scores, which are then interpreted into assessment criteria consisting of Bad, Poor, Doubtful, Good, and Very Good.

Keywords: Media Learning, Web Learning, Web-Based

1. Introduction

The impact of advances in information and communication technology has now changed the way people look and act in spending time working and overcoming their problems. The forms of developments and changes in information technology basically change people's activities in the real world into cyberspace activities. Many other forms of change occur in the joints of people's lives zought about by the development and advancement of technology and information (IT), not least in the world of education. The impact of advances in information and communication

The world of education is among the both in terms of learning models and the use of learning media. The use of computer-based learning media is considered to be more optimal to be used in supporting education today because with learning media students can learn and analyze teaching materials themselves whenever and wherever they are without having to wait for the presence of educators to explain these teaching materials.

Academic is often directed as the completeness in the completion of a study program at a tertiary institution, so the initial motivation is more to the practical needs of study programs at tertiary institutions than the needs of students in developing or discovering something new. The results are certainly very little that can be used as a contribution to the development of science. However, it cannot be denied that academic research has given students the basics of experience in the direction of developing research capabilities.

According to Sugiyono [1] through research, students can use the results to understand, s 5 e and anticipate problems. Understanding means clarifying an unknown problem or information and then knowing, solving means minimizing or eliminating the problem, and anticipating means trying to prevent the problem from happening.

To provide students with an adequate understanding of the importance of research work, one of the courses they undertake at the Faculty of Engineering, Medan State University is Research Methodology. Besides because academic research (thesis) is one of the obligations of students in completing their studies in tertiary institutions, it is also hoped that it can be used as a basis for research experience.

Research Methodology courses provide a large provision for students to be able to think and move carefully, precisely, correctly, using a common and clear systematics. In addition, the content presented from research cannot be subjective, emotional, revealing conjecture, prejudice and without facts. According to previous research conducted by the scientific method is based on scientific features that are rational empirical and systematic. Some problems that arise in the Research Methodology course are the last finterest and attention of students in the course, so we need a method or a creative media that is expected to increase student interest and motivation to study in the research methodology course. In fact, learning of Research Methodology courses conducted by lecturers is still in the form of conventional learning. As a result, students' learning outcomes are not in line with expectations. This is evidenced by the data obtained from the students' even semester grades for the academic year 2017/2018, the average final grade for the Research Methodology course is still quite sufficient and has not shown a good category (Archive of the final semester scores for the academic year 2017/2018, Department of PTE, UNIMED).

The main problem in learning Research Methodology is the use of learning methods or models in conveying subject matter appropriately, which fulfills the contents of the order of values, so that it can be internalized within students and implements the nature of value education in daily life that does not meet expectations as desired. This relates to the community's criticism of the

Research Methodology learning material that is not loaded with practical values but is merely theoretical or rote for the sake of obtaining high grades or GPA. Learning methods in teaching and learning (PBM) seem very rigid, less flexible, less democratic, and lecturers tend to be more dominant in one-way method.

To deal with community criticism above, there is an effective and efficient learning media as an alternative, namely by using the web as a learning medium. It cannot be denied that the existence of computer-based learning media has become an important part in the world of education today. Computer-based media in the development of instructional media is often referred to as learning multimedia because the ability of computer media to convey messages through visual media, audio media, text in the form of recording or broadcast media. This technology is expected to be able to help the education process in general and specifically so that what you want to achieve through the education process can be obtained properly.

This discussion emphasizes the validation of instruments used in collecting data, namely expert validation including validation of material experts, media experts, and design experts as well as product trials to students.

2. Methods

The research method used in this research is research and development or research and development (R&D). According to Borg and Gall [2] research development is a research method used to develop or validate products used in educatio [27] d learning. Development research aims to create a product to be used in the learning process. The product prod [17] d in this research is in the form of website-based e-learning learning media. The research and development mo [9] used in this study refers to the research model developed by Borg & Gall [2] by carrying out the research and development steps as in Figure 1.

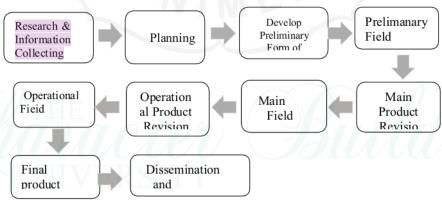


Figure 1. Development Research Step

Systematic research in developing web-based learning media in Research Methodology courses is shown in Figure 2.

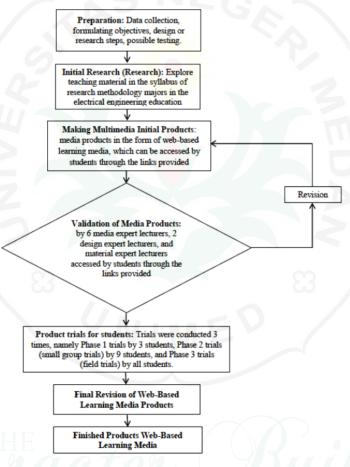


Figure 2. Systematic research

3. Results and Discussion

This study uses a research and development approach (Research and Development) using three

stages, namely (1) a preliminary study, (2) planning and preparation of web-based learning media and (3) field testing of instructional media developed. Following are the results obtained from each of the stages.

1. Description of Preliminary Study Results

The process of implementing web-based learning media development is carried out in stages. In the initial stages of research and development is to determine the courses to be developed. The next step is to conduct preliminary research in accordance with the syllabus. This study aims to obtain the data needs proceed by lecturers and students in the lecture process.

The preliminary study aims to determine the need for developing web-based learning media in the Research Methodology course. The activity carried out at this stage was to collect data about the learning process that had been carried out by observation to the university where the research was conducted.

2. Description of Test Result Data

The trial was carried out in 4 stages, namely: (1) evaluation of material experts, media experts, and design experts, (2) individual trials, (3) small group trials, and (4) field trials.

a. Expert Validation 13 sults

Product validation aims to find out the opinions of experts namely material experts, media experts, and learning design experts about the accuracy of the design, aspects of learning and the truth of the contents as well as the learning design.

i) Material Expert Validation Results

Material expert validation on the development of web-based learning media was conducted by two material expert lecturers namely: (1) Dr. Arif Rahman, M.Pd and (2) Drs. Dadang Mulyana, M.Pd. The assessment is carried out to obtain information that is 1sed to improve the quality of web-based learning media in the Research Methodology course. The results of validation in 1st form of an assessment score of the learning media components of this research methodology on the quality of learning material can be seen in Table 1.

Table 1. Material Expert Rating Score

		Reviewer	Total Score	Average	Percentag	e (%)	Information
No	Aspect	1	2				
1	Content Feasibility	51	48	99	8,9	99	Very Good
2	Presentation Feasibility	45	44	89	9,8	89	Very Good
	Average Total Score		77 /	9,4	94		Very Good

Based on expert assessment of web-based learning media material on Research [35] hodology courses worth 9,4 that fits the criteria very well (94%) that means "fit for use". From the results of the material expert validation above we can see the quality of the contents and the quality of the presentation in this criterion is very good.



Figure 3. Total Number of Average Diagram of Material Expert Rating Results

Media Expert Validation Results

The validation of learning media experts was carried out by two instructors of instructional media experts nabely: (1) Dr. Agus Junaidi, ST., MT. and (2) Uli Basa Sidabutar, S.Kom., M.Pd. Learning media experts validate the product aspects of instructional media including on the start 15te, media layout, use of letters, typography of letters, and picture illustrations. Validation results in the form of scores on the assessment of web-bas 10 earning media components in the Research Methodology course on the quality of instructional media can be seen in Table 2.

No	Aspect	Rev	Reviewer		Ave	Percentage	Information
	Aspect	1	2	Score	rage	(%)	
1	Information Guide	13	14	27	9,0	89,9	Very Good
2	Web Operational	49	40	84	8,9	89,0	Very Good
3	Systematics of Media	14	13	27	9,0	89,9	Very Good
4	Media Aesthetics	20	15	35	8,8	87,5	Very Good
5	Principles of Web Design Conformity	34	28	62	8,8	88,5	Very Good
verag	e Total Score				8,9	88,96	Sangat Baik

According to learning media experts, the quality of web-based learning media from aspects of information guidance, web operations, media systematics, media aesthetics, and web design principles is 8.9 within the range of the "feas 13 testing" criteria. The percentage of total scores from learning media experts was 88.96% that was included in the "very good" category.

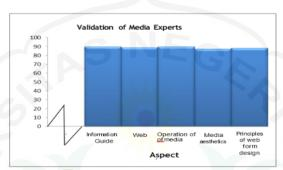


Figure 4. Diagram of Average Score Score Results of Media Expert Ratings

1) Design Expert Validation Results

Th 3 alidation of learning design experts was carried out by two instructors of learning design experts. Learning design experts validate the product aspects of learning design including aspects of the attractiveness of physical appearance consisting of the attractiveness of colors on the media, a oportional (layout of text and images), aspects of the accuracy of the use of design consisting of the accuracy of topic selection, compatibility of material with indicators, aspects format suitability, aspects of the presentation with target characteristics consisting of clarity of material description in the media, clarity of the examples given in the learning media, use of new information, aspects of clarity of media instructions consisting of the use of instructions on instructional media, explanation of the terms in the media, use of texts, the ease of learning media, the clarity of the material exposure aspect consisting of the material presented, the relevant material, and the suitability aspect of the evaluation with the material consisting of the material presented, the relevant material and the evaluation aspect of the suitability of the material consisting of exercises and questions. The results of the validation take the form of a score assessment of web-based learning media components in the Research Methodology course. According to the instructional design 10 pert the quality of the developed learning media is good and worth testing, the assessment score can be seen in Table 3.

No	Aspect	Reviewer		Total	Ave	Percentage	Information
140	Aspect	1	2	Score	rage	(%)	25
1	Appropriate Usage of Design	30	24	54	9	90	Very Good
2	Physical Appearance	25	20	45	9	90	Very Good
3	Format suitability	5	4	9	9	90	Very Good
4	Dishes with Target Characteristics	15	12	27	9	90	Very Good
5	Clarity of Material Exposure	15	12	27	9	90	Very Good
verag	e Total Score				9	90	Very Good

According to learning design experts that the quality of web-based learning media in the Research Methodology course is worth 9 which is within the randle of very good criteria. The percentage of total scores from learning design experts is 90% that is included in the "very good" category. The result of the validation of the learning design expert is feasible to use without any revisions.

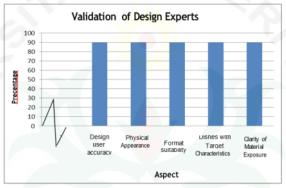


Figure 5. Diagram of Average Score Results

a. Phase I Trial Results (Individual T 21)

Individual trials were conducted at the Department of Electrical Engineering Education, Faculty of Engineering, Medan State University with 3 students consisting of 1 student having high achievement, 1 student having moderate achievement, and 1 student having low achievement. The purpose of this individual trial is carried out to identify deficiencies in learning products after being reviewed by experts. This trial evaluation and input is about guidance and information, media material, evaluated design and media facilities and pedagogical effects. The results of individual phase I trials can be seen in Table 4.

Table 4. Results of the Phase I Individual Trial Questionnaire

No	Aspect		Studen	t	Total	Axiorogo	Percentage	Information
110	Aspect	T	S	R	Score	Average	(%)	imormation
1	Information Guide	20	17	15	52	4.3	85	VeryGood
2 3	Media Material Evaluation	60 25	57 24	51 20	168 69	4.7 4.6	93 92	Very Good Very Good
4 5	Design Dan Facility Pedagogical Effect	35 25	33 24	27 22	95 71	4.5 4.7	90 95	Very Good Very Good
Avera	ige Total Score			7		5	91	Very Good

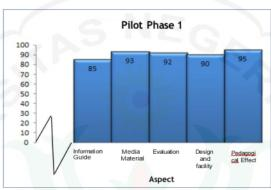


Figure 6. Diagram Percentage of Phase I Trial Scores

Student responses to individual trials at the Department of Electrical Engineering Education, Medan State University are shown in table 5.4 explained that the learning of web-based learning media from the aspects of information guidance, media material, evaluation, design and facilities and pedagogical effects were assessed overall, each including the criteria of "Very Good" ie with an average score of 91%.

b. Phase II Trial Results (Small Group Trials)

A small group trial where web-based learning media was implemented to 9 student 26 the Department of Electrical Engineering Education, Medan State University, namely 3 high-achieving students, 3 moderate-achieving students, and 3 low-achieving students. This small gr 22 trial data is used as initial experience before the product is tested on a large field. Data on the results of small group trials can be seen in the following Table 5.

Table 5. Small Group Trial Results Questionnaire Data

		Student		Total	Average	Percentage	Inform ation	
No	Aspect	T	S	R	Score		(%)	
1	Information Guide	57	52	51	160	4.5	80	VeryGood
2	Media Material	171	168	155	494	4.6	80	VeryGood
3	Evaluation	71	73	64	208	4.6	80	VeryGood
4	Design dan Facility	102	101	90	293	4.7	80	VeryGood
5	Pedagogical Effect	70	70	67	207	4.6	80	VeryGood
Ave	erage Total Score					4.6	80	VeryGood

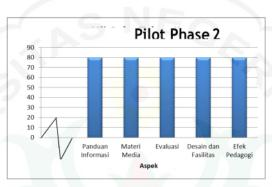


Figure 7. Percentage Diagram of Phase II

In table 5.5 above can be seen trials conducted in the Department of Electrical Engineering Education, UNIMED conducted by 9 students visible from the percentage total score percentage is "80%" so that it can be said web-based learning media from the aspects of information guidance, media material, evaluation, design and facilities, and pedagogical effects are included in the "very good" criteria.

c. Phase III Trial Results (Field Trials)

Field trials are carried out after the implementation of individual trials and small group trials. The field trial was conducted at the Department of Electrical Engineering Education, Medan S12 University in the 2017 class of 47 students. Field trials produce data that will later measure the feasibility of the product be 33 developed, and to find out the benefits of the product for its use. Field trial evaluation results can be seen in table 4.6.

Table 6 Data from Field Test Questionnaire Results

No	Aspect	Total Score	Average	Percentage (%)	Information
1	Information Guide	846	4.5	90	Very Good
2	Media Material	2585	4.6	92	Very Good
3	Evaluation	940	4.0	80	Very Good
4	Design dan Facility	1410	4.3	85	Very Good
5	Pedagogical Effect	1081	4.6	92	Very Good
\ve1	age Total Score	OTOTA	4.4	88	Very Good

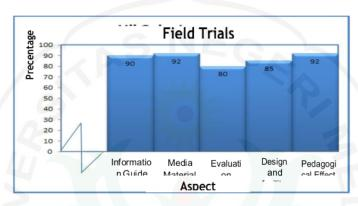


Figure 8. Diagram of Field Trial Results

Student learning outcomes in field trials in the Department of Electrical Engineering Education, Medan State University class of 2017 explained that web-based learning media from aspects of information 36 dance, media material, evaluation, design and facilities, and pedagogical effects were assessed as a whole each included in the "Very Good" category. Table 4.6 it can be seen that the total score percentage of all aspects is 88% so if it is included in the percentage category according to Sugiyono [1] then the validation of web-based learning media is categorized as "Very Good".

In the field trials conducted on 47 students in the Department of Electrical Engineering Education UNIMED in general students stated that web-based learning media was very amenable to use 37 I there were no problems that had to be fixed, thus no revisions were made 2 the field trials. The results of an assessment of web-based learning media in the field trial of 47 students of the Department of Electrical Engineering Education, Medan State University in 2017 showed that the products developed were very good and suitable for use.

4. Conclusion

Based of the results and discussion of research and development of web-based learning media conducted, dean be concluded as follows: Web-based learning media for courses Research Methodology is feastle to use for the percentage of material expert validation 94% falls into the excellent category, media expert validation is 88.96% is in the very good category and design expert validation is 90% in the very good category. For the first phase trial resulted a a percentage of 91% included in the excellent category, for the second phase trial resulted a a percentage of 80% included in the excellent category and for field trials to all students the percentage of 88% included in the excellent category.

ORIGINA	LITY REPORT	
	0% 13% 13% 5% STUDENT PA	PERS
PRIMARY	'SOURCES	
1	Submitted to Universitas Negeri Medan Student Paper	2%
2	docplayer.net Internet Source	1 %
3	www.scitepress.org Internet Source	1 %
4	Tika Septia, Husna, Anna Cesaria. "Interactive basic mathematics web using Wordpress", Journal of Physics: Conference Series, 2017 Publication	1 %
5	iccd.asia Internet Source	1 %
6	jurnalp4i.com Internet Source	1 %
7	core.ac.uk Internet Source	1 %
8	Sutopo, Bayu Rahmat Setiadi. "Metal Casting Engineering Courses Assisted by Digital Smart	1 %

Modules: An Assessment of Experts and

Users", Academic Journal of Interdisciplinary Studies, 2020

Publication

eprints.uny.ac.id Internet Source	1%
ojs.umrah.ac.id Internet Source	1 %
www.jatit.org Internet Source	1 %
Nurul Ratnawati, Neni Wahyuningtyas, Muhammad Mutjaba Habibi, Ferdinan Bashofi, Mohd Shahril Nizam Shaharom. "Development of Augmented Reality Practicum Modules to Grow Independent Learning in Cultural Anthropology Courses", International Journal of Interactive Mobile Technologies (iJIM), 2022 Publication	1 %
W Anggraini, G N Utami, N A K Dewi, Rohmani, S Musarofah. "Physics Animation Videos Learning Media Integrated with Quranic Verses with YouTube Output", Journal of Physics: Conference Series, 2020 Publication	1 %
	ojs.umrah.ac.id Internet Source www.jatit.org Internet Source Nurul Ratnawati, Neni Wahyuningtyas, Muhammad Mutjaba Habibi, Ferdinan Bashofi, Mohd Shahril Nizam Shaharom. "Development of Augmented Reality Practicum Modules to Grow Independent Learning in Cultural Anthropology Courses", International Journal of Interactive Mobile Technologies (iJIM), 2022 Publication W Anggraini, G N Utami, N A K Dewi, Rohmani, S Musarofah. "Physics Animation Videos Learning Media Integrated with Quranic Verses with YouTube Output", Journal of Physics: Conference Series, 2020

Vina Serevina, Silfia Arianti. "Development of online learning devices based on PDEODE (predict - discuss I - explain I - observe -

<1%

discuss II - explain II) on the material doppler
effect in the covid-19 pandemic era", Journal
of Physics: Conference Series, 2021
Publication

15	Fitri Yani, Nurdin Bukit, Sondang R. Manurung. "The Effectiveness of Natural Science Modules Based on Guided Inquiry Method in Elementary School Learning", Journal of Physics: Conference Series, 2020 Publication	<1%
16	www.mendeley.com Internet Source	<1%
17	Rabiatul Adawiyah Siregar, Ikhwanuddin Nasution, Pardi Pardi. "Utilization of Hand Puppets from Used Socks and Let's Read Application as Learning Media to Improve Students' Story-Telling Skills", AL-ISHLAH: Jurnal Pendidikan, 2022	<1%
18	www.jurnal.unsyiah.ac.id Internet Source	<1%
19	garuda.ristekbrin.go.id Internet Source	<1%
20	jurnal.uisu.ac.id Internet Source	<1%
21	repository.radenintan.ac.id Internet Source	<1%

22	Submitted to Universitas Negeri Semarang Student Paper	<1%
23	ppsfip.ppj.unp.ac.id Internet Source	<1%
24	Sutiaharni, Armiati, D Permana. "Practicality of Realistic Mathematics Education Based Learning Design of Linear Programming For Financial Accounting Major in Vocational High School", Journal of Physics: Conference Series, 2021 Publication	<1%
25	dspace.ups.edu.ec Internet Source	<1%
26	Samir Dukmak. "Classroom interaction in regular and special education middle primary classrooms in the United Arab Emirates", British Journal of Special Education, 03/2010	<1%
27	www.atlantis-press.com Internet Source	<1%
28	E N Herdianto, Mardiyana, D Indriati. "ICT-Based Learning Media to Enhance Students' Problem Solving Ability in Efforts to Face the Industrial Revolution 4.0", Journal of Physics: Conference Series, 2020 Publication	<1%

29	Mohammad Safari, Dennis Ossy January. "The development of Virtual Javanese Gamelan to improve Gamelan learning achievement", MUDARRISA: Jurnal Kajian Pendidikan Islam, 2019 Publication	<1%
30	Submitted to Universitas Pendidikan Ganesha Student Paper	<1%
31	Submitted to Universiti Teknologi MARA Student Paper	<1%
32	www.sciencegate.app Internet Source	<1%
33	Cristiana Normalita de Lima, Nurlayli Hasanah, Margaretha F. Narahawarin, Hariani Fitrianti. "The Series Pictures as Media Story to Developing Language Children Ability Group a Kindergarten in Merauke", SHS Web of Conferences, 2022	<1%
34	V N Yulian. "Developing Teaching Materials Using Comic Media to Enhance Students' Mathematical Communication", IOP Conference Series: Materials Science and Engineering, 2018 Publication	<1%
35	bircu-journal.com	<1%



Maya, Julaga Situmorang, R. Mursid.
"Development of Economic Learning E-Modules Based on Inquiry to Improve Economic Learning Outcomes at First Public Senior High School in Kutalimbaru T.A 2019/2020", Journal of Physics: Conference Series, 2020

<1%

Publication

37

Nuryadi Nuryadi, Luky Kurniawan, Isna Kholifa. "Developing mobile learning based on ethnomathematics viewed from adaptive elearning: Study of two dimensions geometry on Yogyakarta palace's chariot", International Journal of Education and Learning, 2020

<1%

38

S S Evenddy, W Hamer, H Pujiastuti, R Haryadi. "The Development of 3D Flipbook E-Learning Module of English Mathematics Profession", Journal of Physics: Conference Series, 2021

<1%

Publication

Exclude quotes

On

Exclude matches

Off