33

World Journal of Educational Research ISSN 2375-9771 (Print) ISSN 2333-5998 (Online) Vol. 4, No. 1, 2017 www.scholink.org/ojs/index.php/wjer

## An Association with the Participative Leadership Style Influence

8

## on Job Satisfaction and Affective Commitment and Continuous

## Head Junior High School in the City of Medan

Humuntal Banjarnahor<sup>1\*</sup>

<sup>1</sup> Faculty of Mathematics and Natural Science, Medan State University, Medan Estate-Medan, North Sumatera, Indonesia 7

\* Humuntal Banjarnahor, E-mail: humbanjarnahor@gmail.com

Received: December 6, 2016Accepted: December 19, 2016Online Published: December 21, 2016doi:10.22158/wjer.v4n1p101URL: http://dx.doi.org/10.22158/wjer.v4n1p101

#### Abstract

Commitment to the organization and job satisfaction was an indicator of the success principals in leading the school as an organization. Being good as an educator (affective commitment), accepting the norms and rules of the school (commitment normative) and willing to work hard for school (continuous commitments) are formed of loyalty of a principal. Good or not on a value of teaching and learning in school is influenced by the ability of the principal to manage each component of the school (who's behind the school). The facts show that the commitment of a principal still tends to be low and the leadership has not been demonstrated into an achievement of a goal to improve the quality of the education itself. The other thing about the process of the recruitment of some teachers who had been given for additional duties as a principal has not been done well.

The goal of research: to investigate the relation on a participative leadership style  $(X_1)$  and job satisfaction  $(X_2)$  and the influence againsts the affective commitment  $(X_3)$  and continuous  $(X_4)$  of the principal in Medan. The analysis data technique was the analysis of regression and ways analysis. The samples research were 164 principals were selected randomly by using a random number of 348 heads of Junior high school in Medan. The instrument of data had taken consists of 14 items instruments  $X_1$ , 15-point  $X_2$ , 16 items  $X_3$ , and 16 grains of instrument  $X_4$  that meet the criteria, i.e.,  $r_{ij}>0.30$ . The reliability Coefisient of each are: 0.83; 0.76; 0.77; and 0.82.

The description of an analysis turns out the average and standard deviation:  $\bar{X}_1=2,81$ ;  $S_1=0.91$ ;  $\bar{X}_2=2.94$ ;  $S_2=0.89$ ;  $\bar{X}_3=2.90$ ;  $S_3=0.80$ ;  $\bar{X}_4=2.87$ ;  $S_4=0.76$ . Kolmogorove-Smirnove test turns all four normally distributed variable data. By taking it through the curve fit method and anova, the linear relations between variables and a row of data are independent. Hypothesis of test results turned out to be a participatory leadership and job satisfaction partially directly affect the significantly restricted ap

affective commitment and continuous. As a concurrent job satisfaction does not function positively mediating on a participative leadership influenced on the affective and continuous commitment to junior high school principal in city of Medan. The Total direct influence participatory leadership of the affective and continuous commitment to junior high school principal city of Medan, respectively was 11.69%, 11.15%. The implications of the research, leadership style worthy of being part of the policy as teacher who was assigned as a recruitment for some teachers who was given things as principal, but it want to be called this way with the job satisfaction in Junior high school principal in Medan.

#### Keywords

participative leadership, job satisfaction, affective commitment and continuous, junior high school principal

#### 1. Introduction

School principals are leaders who have the responsibility for managing all the potential that exists to achieve the goals of the school goals. According to Husaini (2008) that the Principal as a leader, a role leading the school in order to empower the school resources optimally, to be able to develop and implement the school's vision and feel school as theirs. According Mulyasa (2012) that, the success or failure in education and learning at school greatly influenced by the ability of the principal to manage each component of the school (who is behind the school). Banjarnahor's research results (2014) that the style of leadership lecturer in coaching and influencing students' academic ability of students job satisfaction in completing the final research.

Recognition for those teachers is intended to improve the job satisfaction of the teachers, love on profession, the commitment for the institution and its working at the same on improving performance (Calquit, 2009). The fact of the education agency has not been able to achieve as the expected goals, it can be determined based on several indicators. The Global Competitiveness Report 2008/2009 of the World Economic Forum (in Martin et al., 2008), puts Indenesia at 55th of 134 countries in terms of achieving Competitiveness Index (CI). The results for the United Nations Development Programme on the Human Development Report 2007/2008 which ranks Indonesia 107th out of 155 countries in terms of achieving the Human Development Index (HDI) and in 2013 dropped to 108 ratings (HDI of 0.684) under the State of Palestine (Wikipedia, 2014).

Based on the rules of the education minister's number 28 of 2010, Preferably those Educational problems can be resolved through Developing a sustainable profession from headmaster. Such as development knowledge, skills, attitude personality, and managerial skills. One part of the personality is the control of the Meru feed one of the attributes of personality important for explain of human behavior in organizations. Bahka is Spector firm E Paul (1982) revealed, personality is a function of the locus and got attention that very big especially two deck ade last because concept this Related with a variety of other concepts, such as satisfaction work and organizational commitment (Munir et al., 2010). Several studies have shown that there is a relationship that significant between commitment 102

organization and leadership style. M eneliti relationship between style leadership headmaster and the level of commitment of teachers on organization very important for search solutions to problem important in school (Necati et al., 2012).

At school, the satisfaction with the things they worked, they more enthusiastic and interested for four more energy and time for student's achievement (Nguni et al., 2006). So, the information about factors important influence the job satisfaction, it is very important for supporting the success of its objectives, including it is behavior leadership principals and job satisfaction (Stogkard & Leman, 2004). A principal who involved teachers at the time of decision making the tasks have influenced be positive to motivate in teaching and being commitment teachers to task teaching and job satisfaction (Bogler, 2001).

An institution of formal education should become a center of excellence (center of excellence) in all discourse of Human Resource Development (HRD). To support this, the main responsibility (key person) rests with the principal (school principals), the principal is a key factor in the effectiveness of a school (Sudarmin & Darwin, 2012). The results Gilbert Austin concluded that the difference between high-achieving schools with under achieving schools caused by the influence of the principal (Darwin, 2012). This shows that the principal's leadership style control to achieve the effectiveness of the school, but in fact the principal in Indonesia is not performing its duties and functions in accordance with the regulations and legislation, and the capacity is still low, even it's below to Malaysia and Singapore (Nuh, 2011).

Stuard Wetson as co-PDBE3 (Dec entralized Basic Education Project-3) argues that to improve the quality of education requires commitment to education in North Sumatra, because the individual commitments in education is an important factor affecting the quality of education (Bahrumsyah, 2009). The results of Unimed cooperation with Disdikpropsu it turns out the organization's commitment junior high school principal city of Medan was still under the category of being it, it is quite alarming given the commitment of the organization is an indicator of a measure of success in managing the school principals (Stars et al., 2011). The conditions of commitment of the head like this illustrate the loyalty is low, the low of hard working to achieve the goals of the school, has not received a set of rules or values that apply in schools, and it still want to work at another institution.

The above description suggests research is needed to investigate the relationship style of leadership (leadership style), job satisfaction (job satisfaction), and organization commitment (organizational commitment) principal. The aspect commitment of the organization consists of affective commitment, normative commitment and continuance commitment. The research problems are:

1) Is the participative style associated with job satisfaction most of which Medan junior high school principal?

2) Is participative style influence the affective commitment Medan school principal?

3) Is participative leadership style affect continuous commitment Medan city junior high school principal?

4) Does the work affect the satisfaction affective commitment Medan city junior high school principal?5) Does the work affect satisfaction continuous commitment Medan city junior high school principal?

#### 2. Theoretical Basic

#### 2.1 Participatory Leadership

Participatory leadership style is one of path goal model leadership style developed by the House. According to Abu and Zaharah (2009), one of the topic which is contributed to the effective leadership activities is participatory leadership style, participatory style attached on sharing style, such as democratic style, relationship-oriented style, Situational leadership of the House and Hersey & Blanchard also stressed on Participatory leadership style. Participatory style is a participatory approach in making decision, encouraging the staff cooperation, doing mediation at conflicting issue, and promoting employee commitment (Petros, 2012).

Participatory Leadership is defined as the unity of taking decision by a leader and subordinates. This matter is also be regarded as relatively same of participation level in decision making in an organization (Clement & Murugan, 2014). The Leadership with participatory style, has important task to motivate subordinates, growing up self esteem, providing sense of subordinates "Psychological Ownership", and reduce helplessness sense. The involvement of subordinates in achieving organizational goals will increase if there is ownership feeling from subordinates in meaning believe that they are really accepted by leaders as important human assets (Clemen, 2014).

The Leader of the participatory consults with subordinates about the decision. A participatory leader consults with subordinates, obtains their ideas and opinions and also integrates their suggestions in making decision. Participatory leadership is compatible when subordinates do not want autocratic leadership, has internal control locus, and high follower ability, when the task is complex, both weak or strong authority, and high or low of coworkers satisfaction (hayyat, 2013).

Participatory Leadership constitutes leadership that engages subordinates in taking decision, does consultation with employees, collecting subordinates idea and opinion into consideration before taking decision, enable employee in taking decision by their bosses to improve the fit between the employee and the organization objectives (Leane, 2013). The opinion suggests that, the school principal which has participatory style would be able to grow teachers' work satisfaction, because the teacher opted to formulate school aim, how to reach the goals, and what needs to do for reaching objectives. As research of Mehrab Zalilizadeh that, there is positive and significant relationship between participatory and consultative leadership style from principal to teachers' efficiency (Mehrab, 2013).

Generally, the principal must involve teachers, based on their areas of expertise, interests, and concerns. Participatory management has been provided effectively and applied in many school situations. However, the generalization is not applied on all principal styles or on all situations, from schools educational staff (Endarman, 2012).

There is positive relationship between leadership style and organization commitment (r=0.318), there is
104
Published by SCHOLINK INC.

World Journal of Educational Research

<sup>8</sup> relationship between leadership styles and job satisfaction (r=0.278), there is a positive relationship between organization commitment and job satisfaction (r=0.331). The principal applies Participatory to listen and to consider subordinates ideas and opinion, employees participation, team working participation, can increase commitment teachers' organizations. This commitment is demonstrated in teachers desire to spend most of big their careers at school and believe in the mission and values of the institution (Reza, 2013).

The research results of While and Kim (2002) that Participatory leadership is positively related to employees job satisfaction. This is appropriate with the research of Sikandar hayyat, that participatory leadership is correlated positively with employment satisfaction (r=0.321) and directive leadership to the breadth of work (R=0.242). In particular participatory leadership is also correlated with job satisfaction, such co worker (R=0.307), with work (R=0.264) and to supervise (r=0.280).

#### 2.1 Job Satisfaction in Organizations

Satisfaction is a psychological environment that doesn't have the raw size universally that is applied for every person. Someone could feel satisfied if it work results get praise as well, but others do not get satisfaction with the praise without being off set by commensurate income to their working. Job satisfaction is appraisal from workers about how much working in whole satisfy their needs, or the general attitude which is the result from some special attitudes to job factors, adjustment and relationship of social individuals at out of work (Veithzal & Mulyadi, 2011). Job satisfaction is one indicator to measure the effectiveness of an organization. Leaders oriented to attitude in order to show how far organization can fill the members needs, so they feel satisfied in working (Edi, 2011). Leader in organization or school together with leaders in other organizations, school leaders and teacher job satisfaction are two important case to determine the effectiveness of school achievement (Wu Ming-Tsang).

According to Smith et al. (1989) that job satisfaction is workers feeling to their job, this is the general attitude towards job based on assessment aspects that are in the job. Gipson (2006) makes size satisfaction as a measure of organizational success in filling needs of subordinates or members. Job satisfaction can be derived from the work environment factors, the style of leadership or supervision of members, policies and procedures, and working conditions. The Measurement of job satisfaction variable according to Colquit has 4 important indicators in the job which will give responses to the job satisfaction, such as the job itself, coworkers, supervision and promotion.

According to Hofman (2013) that satisfaction is individually, but it becomes the success measure of a leader for anticipating these differences, there is a satisfaction level that just want to be praised on working, but there is person must be rewarded as compensation on its efforts. Smith et al., cited by Luthans (1998, p. 145) showed 6 important factors influencing employees satisfaction, they are:

1) The job itself: the extent in which of employees view, their working as an exciting job, providing opportunities for learning, and opportunities to accept responsibility.

2) Wage or salary: financial services reply received by employees and the rate at which it is recognized

Published by SCHOLINK INC.

105

as a fair within the organization.

3) Promotion: opportunity for advancement in career.

4) Tops/supervision/supervisor: the supervisor's ability to provide technical assistance and support.

5) Colleague: a stage in which colleagues provide support.

6) Working conditions: if the working conditions of employees (clean, attractive, and pleasant working environment) will make them easy to finish the job.

According to Handoko (2001), that "Dissatisfaction as the employees of the magnitude compensation is often resulted because of feeling about not treated fairly and decent in their payments". Psychologically, this condition will affect the effectiveness of individuals or groups. Luthans (1998) declared that "Promotional opportunities" result a different effect on job satisfaction because of differences in remuneration given.

Robbins (2001) stated that the sale will provide an opportunity for personal growth, greater responsibility, and social status increases. If the sale is made in a fair manner is expected to provide satisfaction to employees. Luthans (1998, friendly "co-workers", cooperation of coworkers or labor group is the source of job satisfaction for workers individually. If "Working conditions are good" (a clean and attractive environment), will create jobs easy to be addressed.

#### 3. Affective Commitment and Continuance of Organization

Organizational commitment is defined by some researchers as a measure of the power of identity and mologe involvement in the goals and values of the organization. Luthan (2006) defined organizational commitment as an attitude which reflects employee loyalty to organization and a sustainable process whereby members of organization reveal their attention to the organization, to the success of organization and sustainable progress.

Allen and Meyer (Luthan, 2006), organizational commitment reflects on the three components, namely: (1) Affective commitment that is an attachment of members/employees emotional, identification, and involvement in the organization,

(2) Continuance commitment which is a commitment by losses related to the release of the employees of the organization resulting from loss of seniority on promotion or benefit, and

(3) Normative commitment that is the feeling of obligation to seek to remain a member of the organization for a cause that must be done.

Cut Zumali (2010) defined organizational commitment as a state of psychology that characterizes employee relationship with the organization or implications that influence whether employee will be permanent last within the organization or no, that identified in three components: affective commitment, continuous commitment and normative commitment. Organizational Commitment of the members was really instrumental in an organization because associated with psychological state employees to remain in the organization. Curtis, Susan, and Dennis Wright (2001), the commitment is defined as the force identification of individuals who are in an organization, and has three, namely: (1) a desire maintain 106

www.scholink.org/ojs/index.php/wjer

membership in the organization, (3) the belief and acceptance of the values and goals of the organization; and (4) a willingness to hard working as part of the organization.

Understanding that gives the sense that a person who has committed the organization that strong to organization in the work place will be carried out duties or responsibilities granted to her organization, stay in an organization, and seeks to achieve organizational goals. Commitment of individual organizations certainly not just happen, but is influenced by individual experiences in the organization, either by perceptions about the quality of relationships in organization or assestment to the satisfaction received from organization. As defined by Porter, Mouday and Steer (1979) that organizational commitment as the relative strength of the individual in identifying his involvement in organization that be marked by:

(1) Identification, namely the acceptance of the values and goals of the organization, (2) Involvement, namely readiness and willingness to strive earnestly on behalf of the organization, and (3) Loyality, namely the desire to maintain membership in the organization or part of the organization.

Rabeea Omar Mahdi research results  $\binom{2014}{4}$  showed that leadership style affects organizational commitment, directive and supportive leadership style has a role in influencing the organizational commitment of employees/subordinates. The research of Omay and Kursad (2010) indicates that the directive leadership correlated with organizational commitment, by  $r_2=0.22$ , while for the commitment affective component of  $r_2=0.23$  and the continuous commitment of  $r_2=0.07$ .

The same research by Abeer an Imam et al. (2013) that, job satisfaction effects on affective commitment ( $\beta$ =0.687 and r<sub>2</sub>=0.459), continuous commitment (with a coefficient  $\beta$ =0.476 and r<sub>2</sub>=0.232) and with normative commitment (coefficient  $\beta$ =0.480 and r<sub>2</sub>=0.304) respectively significant at the level of  $\alpha$ =0.01. See fig theoretical and support the results showed that job satisfaction principals will affect the commitment of the head of the organization/school.

Cut Zurnali (2010) explains indicators of each component of organizational commitment as follows: (1) Affective commitment (affective commitment), namely: engagement emotional person in the organization in the form of desire with the organization, (2) Commitment to continuous (continuance commitment), namely: a person's perception of the costs and risks by leaving the organization. That is, there are two aspects to the continuous commitment, namely: it involves personal sacrifice when leaving the organization and the lack of alternatives available to that person, (3) Normative Commitments (normative commitment), namely: a moral dimension that is based on a feeling of obligation and responsibility in the organization that hired him.

A person's leadership style affects the level of commitment to the organization. As research of Necati Cemaloglu (2012) involving 237 primary school teachers in Ankara-Turkey, apparently principal leadership styles affect the teachers commitments in the school. Results of Peter Lok and John Craw ford research (2004) concluded that leadership style affects the members' commitment to the organization and the highest correlation was between job satisfaction with organizational commitment, which was 0.70.

#### 4. Methords

1) Location of the Research

Research was conducted at the Junior High School (SMP in Medan, province North Sumatra).

2) Population and Sample Research

Population used in this research were 348 principles from Junior high Schools in Medan and the samples were 164 principals selected randomly by using random number.

3) Research Instruments

Validity of instrument is measured by Pearson Product Moment coefficient and reliability is measured by Formula Cronbch-Alpha. The research instrument was developed based on the indicators of variables that are formulated based on theoretical base and tested to 30 principles from junior high school in Medan. Tabulation indicator of any instrument data crawler is presented in Table 1.

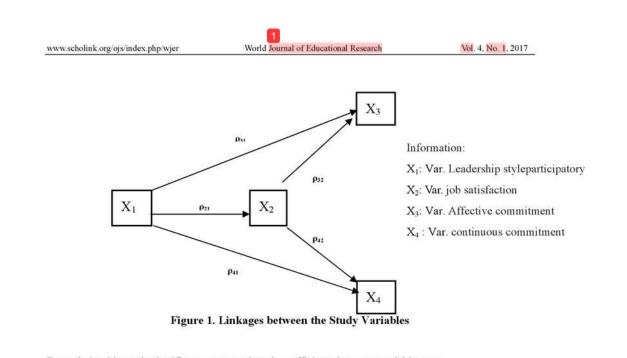
#### **Table 1. Indicators Crawler Instruments Data**

Instrument	Indicator
Participative	Consulting with subordinates, asking for ideas and suggestions of subordinates,
leadership	being open to the criticism of others, being democratic in decision-making,
	delegating authority.
Job satisfaction	Satisfied with the salary, happy to work, enjoy working with colleagues, glad for
	sale as principal, supportive work environment, happy for the supervision of
	superiors.
Affective	Accept the values of the organization, the emotional involvement of the
commitment	organization, a love for the organization, work hard for the betterment of the
	organization.
Continuous	Not interested in moving to another organization, the organization sustains life
commitment	family, there is a risk when moving to another organization.

Experiments were conducted to 30 principals. Computing significance test validity and reliability of the instrument use SPSS program version 20.

4) Data Analysis Techniques

Steps being taken are: a description of data, analysis of test requirements and test hypotheses through path analysis techniques. Computational tool of data analysis uses SPSS program version 20. Theoretical model study are presented in Figure 1.



Formulation hipotesis significance test track path coefficients between variables are: Ho:=0; meaning coefficient lane does not mean significantly;

Ho: $\neq$ 0; meaning that would mean i path coefficient is significantly.

### 5. Results

1) Results of Test Instruments

Results of the test, there are 14 Instruments of participative leadership  $(X_1)$ , 15 instruments of job satisfaction  $(X_2)$ ; 16 instruments of affective commitment  $(X_3)$  and 16 instruments of continuous commitment  $(X_4)$  who have valid criteria ((i.e.,  $r_{ij}$ )>3.00). Coefficient Cronbach-Alpha ( $\alpha_i$ ) each is presented in Table 2.

Instrument	many items	Koef Cronbach-Alpha (α)	Information
X 1	14	0.83	Reliable
X 2	15	0.7 6	Reliable
X 3	16	0.77	Reliable
X 4	16	0.8 2	Reliable

**Table 2. Instrument Reliability Coefficients** 

2) Description of Research Data

This research data was participative leadership style variable data  $(X_1)$ , job satisfaction  $(X_2)$ , affective commitment  $(X_3)$  and continuous commitment  $(X_4)$  from 164 junior high school principals in Medan. The primary data matrix of the four variables based-on instrument option are presented in Annex 3. The values of basic statistical research data by using SPSS for Windows version 20 is presented in

World Journal of Educational Research

Appendix 4, and summarized in Table 3.

	N	Range	Min	Max	Sum	mean	Std. Dev.	variance
VARX1	164	3.50	1.10	4.60	461.20	2,81	0.91	0.83
VARX2	164	3.60	1.00	4.60	481.50	2.94	0.89	0.79
VARX3	164	3.70	1.00	4.70	475.80	2.90	0.80	0.65
VARX4	164	3.40	1.00	4.40	471.60	2.87	0.76	0.58

Table 3. Value Pasic Statistics Research Samples

Table 3 obtained from use values Lowest from fourth variable is 1,00 and largest value in the range of 4.70 and standard deviation in the range of 0.76 to 0.91. Based on the amount of tilt, the data distribution participative leadership, job satisfaction, affective commitment and continuous commitment from junior high school principal in Medan has positive slope.

Comparison of the above description shows that the five categories of the variables most are at a moderate level, i.e., 61% to 66%. From the 164 people Junior high school principal city of Medan were only 3 people (01, 83%) which have participative leadership in very high category. A comparative picture of the five category scores variabel is presented in Table 4.

Comparison of very high category (ST), high 20, medium (M) and low (L), and very low (SR) directive leadership, participative leadership, locus of control, job satisfaction and organizational commitment from 164 principals of junior high school in Meean can be presented in Figure 2.

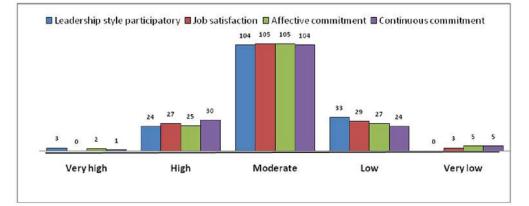


Figure 2. Frequency Categorical Research Data

3) Test Requirements analysis

Normality test

Result of Kolmogorov test by using SPSS can be concluded that the four groups are contribute

World Journal of Educational Research

normally.

Variable	Average	Std.Deviasi	Sig.	Decision	Conclusion
X 1	2,81	0.91	0.185	Thank Ho	Normal
X 2	2,94	0.89	.180	Thank Ho	Normal
X 3	2.90	0.80	0.343	Thank Ho	Normal
X 4	2.88	0.76	0.386	Thank Ho	Normal

#### **Table 4. Normality Test Variables**

Linearity test between variables and Independence

Based on the fit curve test, tendency of relationship between variables is linear. So it was concluded that the approach of linear relation is feasible linear relationships between variables contents part of leadership, job satisfaction, commitment afective and continuous commitment from junior high school principal city of Medan.

4) Test the significance of Regression

Equation of regression among variables and calculation of statistical values to test the significance of regression with Spess are presented in Table 5.

From the Table shows that each regression equation is significant at the level  $\alpha$ =0.05. That is, for the partial regression coefficient turns each are significant and multiple regression to mean any one or two coefficients regressing as significant.

**Table 5. Tabe Regression Equation and Significance** 

Variable	Regression Equation	F	Sig	r <sup>2</sup>
X1 with X2	X <sub>2</sub> =0,24 X <sub>1</sub> +2,27	10,16	0,00	0,059
X <sub>1</sub> with X <sub>3</sub>	X <sub>3</sub> =0,30 X <sub>1</sub> +2,05	21,40	0,00	0,117
X1 with X4	X <sub>4</sub> =0,28 X <sub>1</sub> +2,09	20,41	0,00	0,112
X <sub>2</sub> with X <sub>3</sub>	X <sub>3</sub> =0,22 X <sub>2</sub> +2,30	6,52	0,01	0,039
X <sub>2</sub> with X <sub>4</sub>	X <sub>2</sub> =0,21 X <sub>2</sub> +2,32	5,68	0,01	0,03
$X_1$ and $X_2$ with $X_3$	$X_3=0,28 X_1+0,18 X_2+1,81$	12,07	0,00	0,130
X1 and X3 with X4	X <sub>4</sub> =0,26 X <sub>1</sub> +0,09 X <sub>2</sub> +1,97	11,30	0,00	0,123

Specifically, multiple regression significance test to determine the characteristics of the independent variable on the independent variable in Tables 6 and 7.

www.scholink.org/ojs/index.php/wjer

World Journal of Educational Research

Vol. 4, No. 1, 2017

	Model	unstandard	ized oefficients	standardized oefficients	Т	Sig.
		В	Std. Error	beta	5	
l	(Constant)	1,807	0,247		7.327	0,000
	VARX1	0,275	0,067	0, 312	4.122	0,000
	VARX2	0,109	0,068	0, 121	1,595	0, 113

Table 6. Test Regressi: X<sub>3</sub>= 0.275 X<sub>1</sub>+0.109 X<sub>2</sub>+1.807 and r<sup>2</sup>=0.130

a. Dependent Variable: VARX3.

From Table 6 coefficient  $X_2$  (i.e., 0.109) were not significant at  $\alpha$ =0.05 level but the regression equation:  $X_3$ =0.275  $X_1$ +0.109+1.807  $X_2$  is significant. It shows, job satisfaction does not have a significant effect simultaneously with the leadership style is part of the affective commitment of junior high school principal city of Medan. The same thing from Table 8, coefficient job satisfaction (i.e., 0.094) were not significant at  $\alpha$ =0.05 but the regression equation:  $X_4$ =0.258  $X_1$ +0.094+1.876  $X_2$  is significant.

#### Model Т unstandardized Coefficients standardized Coefficients Sig. В Std.Error Beta (Constant) 1.876 0,235 7,983 0,000 VARX1 0,258 0,064 0,308 4,048 0,000 VARX2 0,094 0,065 0,109 1.435 0,153

# Table 7. Regression Test: $X_4$ =0.258 $X_1$ +0.094 $X_2$ +1.876 and r<sup>2</sup>=0.123

5) Track and Correlation Coefficient significance test

The summaryof significance test of correlation coefficient among variables were calculated with SPSS program presented in Table 8.

Table 8. Correlation	<b>Coefficients between</b>	Variables and	Siginifikansinya

Variable	The correlation coefficient (rij)	significance	Conclusion
$X_1$ with $X_2$	<mark>0</mark> ,243	0,002	Significant
$X_1$ with $X_3$	0.342	0,000	Significant
$X_1$ with $\frac{X_1}{13}$	0.334	0,000	Significant
$X_2$ with $X_3$	<mark>0</mark> ,197	0.012	Significant
$X_2$ with $X_4$	0.184	0,018	Significant

Based on correlation coefficient between variables calculated with coefficients path ( $\rho_{ij}$ ) in the form of direct and indirect influence between variables, the results in Table 9.

#### World Journal of Educational Research

Vol. 4, No. 1, 2017

the effect of variable	Directly Indirect	Shirts influence al	Effect of Total
X <sub>1</sub> to X <sub>2</sub>	$\rho_{21}=0,243$		0,243
$X_1$ to $X_3$	$\rho_{31}=0.342$	$\rho_{32}.\;\rho_{21}{=}0{,}048$	$\rho_{31} + \rho_{32}, \ \rho_{21} = 0.390$
$X_1$ to $X_4$	$\rho_{41}=0.334$	$\rho_{42}.\;\rho_{21}{=}0{,}045$	$\rho_{21} + \rho_{42}$ . $\rho_{21} = 0,379$
$X_2$ to $X_3$	$\rho_{32}=0,197$		(
X <sub>2</sub> to X <sub>4</sub>	$\rho_{42}=0.184$		0.184

Table 9. Effect of Direct and Indirect Inter Variable

Each path coefficient between variables are:

(a) The path coefficients of participative leadership style junior high school principal in Medan on working satisfaction ( $\rho_{21}$ )=0,243;

(b) The path coefficients of participative leadership style junior high school principal in Medan on affective commitment  $(\rho_{31})=0.342$ ;

(c) The path coefficients of participative leadership style junior high school principal in Medan on the continuous commitment  $(\rho_{41})=0.334$ ;

(d) The path coefficients of job satisfaction style Junior high school principal in Medan on affective commitment ( $\rho_{32}$ )=0,197;

(e) The path coefficients of job satisfaction junior high school principal in Medan on the continuous commitment ( $\rho_{42}$ )=0.184;

6) Test Research Hypothesis

Summary of testing path coefficient significance that is calculated with SPSS, the results are described below.

Hypothesis 1:

 $H_{o}$ :  $\rho_{21}=0$ ; participative leadership means no significant direct effect on job satisfaction junior high school principal in Medan

 $H_a$ :  $\rho_{21}\neq 0$ ; participative leadership means no significant effect directly t enhadap job satisfaction junior high school principal city of Medan

From the calculation,  $t_{count}$ =3.188 with a significance level=0.002 thus concluded to reject Ho and conclude that participative leadership significantly influence job satisfaction junior high school principal city of Medan.

Hypothesis 2:

H<sub>o</sub>: ρ<sub>31</sub>=0; participative leadership means no significant effect directly on affective commitment Junior high school principal in Medan

 $H_a$ :  $\rho_{31} \neq 0$ ; participative leadership means no significant effect directly on affective commitment Junior high school principal in Medan.

From the calculation,  $t_{count}$ =4.627 with a significance level=0.000 thus concluded to reject H<sub>o</sub> and concluded that the participative leadership significantly influence the affective commitment of junior high school principal in Medan.

Hypothesis 3:

 $H_o: \rho_{41}=0$ ; participative leadership means no significant effect directly on the continuous commitment of junior high school principal in Medan;

 $H_a$ :  $\rho_{41} \neq 0$ ; participative leadership means no significant effect directly on the continuous commitment of junior high school principal in Medan.

From the calculations, the  $t_{count}$ =4.518 with a significance level=0.000 thus concluded to reject H<sub>o</sub> and concluded that the participative leadership significantly influence the continuous commitment of junior high school principal in Medan.

Hypothesis 4:

 $H_0$ :  $\rho_{32}=0$ ; meaning that job satisfaction has no significant effect directly on affective commitment Junior high school principal in Medan;

 $H_a$ :  $\rho_{32}\neq 0$ ; meaning that job satisfaction has no significant effect directly on affective commitment sek head if SMP Medan.

From the calculations, the  $t_{count}=2.553$  with a significance level=0.012 thus concluded to reject H<sub>o</sub> and concluded that satisfaction significantly influence affective commitment Medan city junior high school principal.

Hypothesis 5:

 $H_o: \rho_{42}=0$ ; meaning that job satisfaction has no significant effect directly on the continuous commitment of junior high school principal in Medan;

H<sub>a</sub>:  $\rho_{42}\neq 0$ ; meaning that job satisfaction has no significant effect directly on the continuous commitment of the head at SMP in Medan.

From the calculations, the  $t_{count}$ =2.383 with a significance level=0.018 thus concluded to reject H<sub>o</sub> and concluded that satisfaction significantly influence the continuous commitment of junior high school principal city of Medan.

Summary results of testing the significance of the path coefficients between variables using a statistical test-t of 5 hypothesis of the study is based on a print-out calculations by using SPSS are presented in Table 10.

Table 10.	Test	of Significance	Koefisi en	Line between	Variables
THENTE TO		or orginiteunee	Trocingi en	Thur peritern	, manuales

Between variables	Koef. lane	t	significance	Conclusion
$\overline{X_1 \text{ to } X_2}$	$\rho_{21}=0,243$	3.188	0,002	Significant
X <sub>1</sub> to X <sub>3</sub>	$\rho_{31}=0.342$	4.627	0,000	Significant
$X_1$ to $X_4$	$\rho_{41}=0.334$	4.518	0,000	Significant

vww.scholink.org/ojs/index.php/wjer		World Journal of Educational Research		Vol. 4, No. 1, 2017	
$\overline{X_2 \text{ to } X_3}$	$\rho_{32}=0,197$	2,553	0.012	Significant	
$X_2$ to $X_4$	ρ <sub>42</sub> =0.184	2.383	0,018	Significant	

Empirical model of study based on the results of the analysis to test the theoretical model presented in Figure 3.

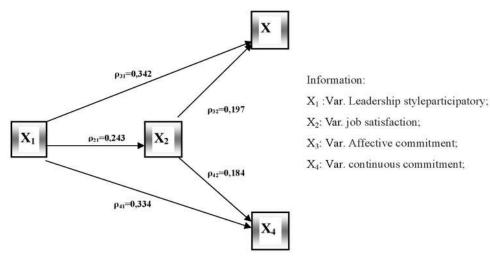


Figure 3. Empirical Model between the Variables

From the above analysis it can be seen the direct influence of participative leadership on job satisfaction and the effect on affective commitment and continuous commitment of junior high school principal city of Medan, as follows:

1) Totally influence of direct participative leadership on job satisfaction junior high school principal in Medan is=5.90%;

 Totally influence of direct participative leadership on affective commitment SMP principal in Medan is=11.69%;

3) Totally influence of direct participative leadership of the continuous commitment of junior high school principal in Medan is=11.15%;

4) Totally influence of direct job satisfaction on the affective commitment of junior high school principal in Medan is=3.88%;

5) Totally influence of direct job satisfaction on a continuous commitment to junior high school principal in Medan is=3.38%;

6) Totally direct and indirect influence (through job satisfaction) of participative leadership on affective commitment SMP principal in Medan is=15.21%;

7) Totally direct dam indirect influence (through job satisfaction) of participative leadership towards continuous commitment Junior high school principal in Medan is=14.36%.

#### 6. Discussion of Research

Based on the analysis of data, the style of leadership associate to the job satisfaction and influence the affective commitment and continuous commitment from junior high school principal in Medan. The direct effect of a participative leadership (style to the school principal affective commitment is 11.69%) and the commitment to continuous amounted to 11.15%. The direct effect of job satisfaction to affective commitment is 3.88% and to continuous commitment is 3.38%. This shows that the influence of participative leadership style to both types of these commitments greater than the effect of job satisfaction junior high school principal in Medan.

Job satisfaction principals also function as a positive mediator on the influence of leadership style on affective commitment and continuous commitment of junior high school principal in Medan. It was concluded by: (1) comparison of the increase in the direct influence d ith the indirect effect it (through job satisfaction) of participatory leadership style to the affective commitment and the commitment to continuous is relatively small, and (2) the coefficient of job satisfaction in the regression doubles together participative leadership affective and continuous commitment to the Junior high school principal city of Medan was not signifkan. The direct effect of the leadership style on affective commitment is 11.69% and the effect is not immediate is 15.21% at au addition is only of 3.52%. The same direct influence terha dap continuous commitment is 11.15% and the afect indirect 14.36% or increase it only amounted to 3.21%. The results of these tests show that the coefficient of job satisfaction against each affective commitment and continuous was not significant. The results of other analyzes that support the above description , that the path coefficient of job satisfaction on each affective commitment and continuous headmaster if SMP Medan is willing till small, but statistically significant. The effect of job satisfaction affective and continuous commitment towards the headmaster respectively 3.88% and 3.38%.

Based on the analysis and discussion show that the satisfaction variable of labor is a variable insignificant simultaneously with the leadership style affects the increase affective commitment and commitment is continuous from Junior high school principal in Medan. Commitment of principals/teachers to the school institution/organization where work is one of the variables the ultimate goal of an organization. To support the achievement of organizational goals need to be efforts to increase organizational commitment of every member of the organization, including the organization of the school. Commitment illustrate the size of the level of loyalty members, a sense of responsibility, and a willingness to work hard and accept the rules or norms that apply in school.

Commitment organization (commitment affective, continuous and normative) towards the organization of individual members of the organization is one of the ultimate goals of an organization, including school. As a model of integration that is developed Col quit A Lepine, that the style of leadership (leadership style) as part of group mechanisms, satistifactin job (job satisfaction) as part of individual mechanisms and organizational commitment (organizational commitment) as part of individual outcomes, this is supported by several opinion interpreted the definition given. Luthan (2006) define

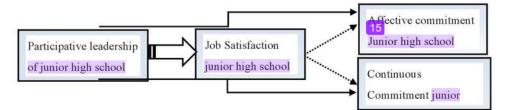
commitment to the organization as an attitude which reflects the loyalty of members to organization (Luthan, 2006). Organizational commitment into measures or indicators of the level of loyalty, emotional involvement for the success of the organization's goals, the level of acceptance of values and norms of the organization, as well as the level of responsibility of members of the organization of the place of work.

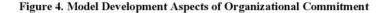
These limits indicate that the commitment of teachers who were given additional duties as head of the school or an important factor that must-had for their loyalty, sense of responsibility, as real as to receive and implement rules and regulations that apply to the school institution. This factor is a factor that influences the effectiveness of school institutions (secondary schools in the in Medan) to achieve school goals already formulated. Participative leadership give direct effect to increase the commitment of the head of the junior high school institution he leads. This is in contrast to job satisfaction, it was relatively less to increase its commitment.

The results of this study are relevant to several studies, where leadership partisipatip positive effect on affective commitment and continuous from agency members of the schoolas an organization (Omar, 2014; Clement & Themba, 2014; Leana & Murdoch, 2010; Abeer et al., 2013; Necati, 2012; Peter & John, 2004).

Based on the analysis of research and some supporting theory above, the organizational commitment of each individual in an organization/institutions including schools the target of the strategic to be developed. The principal, teachers, administrators, and students are individuals/members in one institution to school. Governments need to develop policies that are used to recruit principals who have a commitment both to the institution of school places to work. One consideration is to have a participatory leadership style characterized by: want to consult with subordinates (teachers and administration), to consider the idea of subordinates in deciding a policy, being open to criticism, two-way communication, and willing to delegate authority proportionately.

Based on the above, Developing of empirical model is related to participative leadership, job satisfaction, affective commitment, continuous commitment from junior high school principal in Medan based on.





#### 7. Recommendations

1) Leadership style should be taken into consideration in the recruitment process of teachers who will be assigned additional duties as a principal of the junior high school in Medan.

2) Job satisfaction is not a factor that participate in influencing affective commitment and continuous commitment junior high school principal in Medan, so the factors should not be a consideration in the recruitment process of teachers who will be assigned additional duties as principal of the junior high school in Medan.

3) Further research needs to be done to involve several variables besides leadership style and job satisfaction predicted influence affective commitment and continuous commitment from Junior high school principal in Medan. This was done to make government policy or consideration for the recruitment of teachers who will be assigned additional duties as principal of the junior high school in Medan.

#### References

- Bell, C., Murugan, C., & Peter, N. (2014). The impact of Partisipative and Directive Leadership on an Organizational Development Organizational Culture Perspective. *Mediterranean Journal of Social Science. MCSER Publishing*, 5(23), 1970-1985. https://dx.doi.org/10.5901/mjss.2014.v5n23p1970
- Bogler, R. (2001). The influence of Leadership Style on Job Satisfaction: Educational Administration Quarterly, 47. https://dx.doi.org/10.1177/00131610121969460
- Fred, C. L., & Allan, C. O. (2000). Educational Administration Concept and Practices (3th ed.). Canada: Wadsworth-Thomson Learning.
- Kim, S. (2002). Participative management and job satisfaction: Lessons for management leadership. Public Administration Review, 62(2), 231-341. https://dx.doi.org/10.1111/0033-3352.00173
- Luthan, F. (1998). Organizational Behavior. Singapore: Mc.Graw Hill Inc.
- Martin, X. S. et al. (2008). The Competitiveness Index: Measuring the Productive Potential of Nations. The Global Competitiveness Report, 2008-2009.
- Muhammad, E. M. (2010). Job satisfaction and Organozational Commitment of University Teachers in Public of Pakistan. *International Journal of Business and Management*, 5(6).

Mulyasa. (2012). Management and Leadership Principal. Earth Literacy: Jakarta.

- Munir, S., & Mehsoon, S. (2010). Examing Locus of Control (LOC) as a Determinant of Organizational Commitment Among University Profesors in Pakistan. *Journal of Business Studies Quarterly*, 1(3), 78-93.
- Necati, C., Ferudun, S., & Ali, Ç. K. (2012). Examing the Relationships between School Principals Transformational and Transa ctional Teachers Leadership Style and Organizational Commitment. *The Online Journal Of New Horizons In Education* (TOJNED), 2(2), 53-64.
- Nguni, S., Sleegers, P., & Denessen, E. (2006). Transformational and Transactional Leadership effect on Teacher's Job Satisfaction, Organization Commitment, and Organizational Citizenship 118

behavior in Primary School: The Tanzanion Case. School Efectiveness and School Improvement, 17, 145-177. https://dx.doi.org/10.1080/09243450600565746

Nuh, M. (2011). Values Managerial Capabilities at school Head h Low. Retrieved from http://www.republika.co.id/beritaeducation

OECD. (2007d). PISA 2006 science competencies for tomorrow's world, 1. Paris, France: OECD.

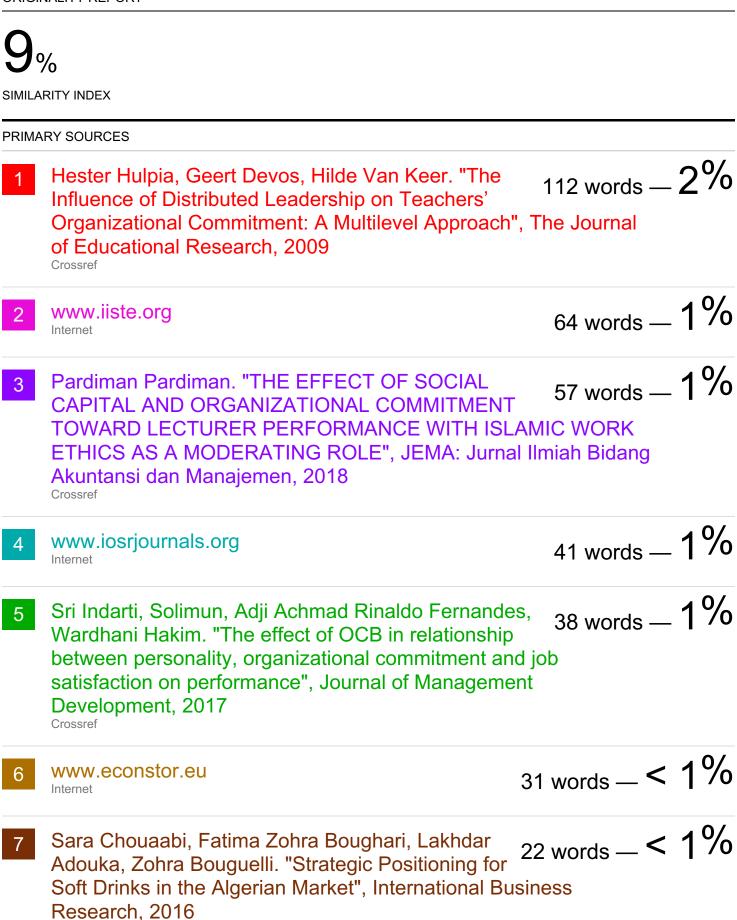
Omay, C., & Kursad, Y. (2010). The Relationship between Leadership Behavior and Organizational Commitment in Turkish Primary School. *Bilig-Summer 2010*, 54, 75-92.

Permendiknas. (2010). No.28 Year 2010 regarding the position of Head of School. Jakarta: Depdiknas.

- Robert, N. L. (1997). Management-Concept, Aplications, Skill Depelopment. Ohio: South-W estern College Publishing.
- Silong, A. D., Dr. Zaharah, H., & Madina, M. (2009). participative Community Leadership and Effective Practice in Malaysia. *The Journal of Human Resource and Adult Learning*, 5(1), 138-147.
- Slocum, & Hellriegel. (2009). Principles Organizatinal Behavior. Canada: South Western Cengange Learning.
- Somech, A. (n.d.). Directive 2005 versus participative Leadership: Two Complementary Approaches to Managing School Effectiveness. *Educational Administration Quarterly*, 41(5), 777-800.
- Spector, E. P. (1982). Behavior in Organizations as a Function of the Employees' Locus of Control. *Psychological Bulletin*, 91(3), 482-497. https://dx.doi.org/10.1037/0033-2909.91.3.482
- Spector. E. P. (1997). Job Satisfaction: Application, assessment, causes and consequences. Thousand Oaks, CA: Sage.
- Steven, P., & Mary. C. (2007). Management-Canada. Person Prentice Hall. Sikadar hayyat Malik.RelationshipbetweenLeaderbehavior s and Employee's Satisfaction: A Path Gola Model. *Fakistan Journal of Commerce and Social Sciences*, 7(1), 209-222.
- Stogkard, J., & Leman, M. (2004). Influences on the Satisfaction and retention of 1st-year teachers: The importance of effective School Management. *Educational Administration Quarterly*, 40, 172. https://dx.doi.org/10.1177/0013161X04268844
- Sudarman, D. (2012). New Vision School of Management (Unit Bureaucracy to Academic Institutions). PT Bum i Script: Jakarta.
- Syamsudin, A. (2012). *Permendiknas and Culture* (p. 2). Government Regulation No. 5 on Teachers Certification.

Widoyoko, E. P. (2012). Mechanical Preparation Instru men Pen elitian: Student Library.
Wikipedia. (2014). List of Countries by Human Development Index (Published on July 24, 2014).

ORIGINALITY REPORT



8	Mathura, Karyn A "The Differences in Leadership Styles on Job Satisfaction and Organizational Commitment in a Healthcare Organization.", St. The University, 2019 ProQuest	21 words — <	1%
9	internationaljournalofresearch.com	19 words $-<$	1%
10	eprints.utar.edu.my	16 words $-<$	1%
11	kalathakimaria.org	16 words $-<$	1%
12	id.scribd.com Internet	15 words — $<$	1%
13	Davidsson, Micha. "US micropolitan area economies in the 1990's", Proquest, 2014. ProQuest	12 words $-<$	1%
14	abdullanaseef.wordpress.com Internet	12 words — <b>&lt;</b>	1%
15	www.bismarck.k12.il.us	11 words $-<$	1%
16	Li, Zhi-fei, Shengliang Deng, and Luiz Moutinho. "The Impact of Experience Activities on Tourist Impulse Buying: An Empirical Study in China", Asia of Tourism Research, 2014. Crossref	11 words — < Pacific Journal	1%
17	Khalil M. Dirani. "Measuring the learning organization culture, organizational commitment and job satisfaction in the Lebanese banking sector Resource Development International, 2009 Crossref	11 words — <b>&lt;</b> ", Human	1%

18	bura.brunel.ac.uk Internet	10 words — < 1%
19	www.fbe.edu.mk Internet	9 words $- < 1\%$
20	etds.lib.ncku.edu.tw	9 words $- < 1\%$
21	eprints.dinus.ac.id	9 words $- < 1\%$
22	www.hrpub.org	9 words $- < 1\%$
23	da.wikipedia.org	$_{9 \text{ words}} - < 1\%$
24	redete.org Internet	9 words $- < 1\%$
25	mro.massey.ac.nz Internet	$_{8 \text{ words}} - < 1\%$
26	"The mediating roles of job satisfaction in the relationship between organizational climate and organizational commitment", Interdisciplinary Behavi Sciences, 2015. Crossref	8  words - < 1%
27	onlinelibrary.wiley.com	$_{8 \text{ words}} - < 1\%$
28	Cynthia Mathieu, Bruno Fabi, Richard Lacoursière, Louis Raymond. "The role of supervisory behavior, job satisfaction and organizational commitment on e turnover", Journal of Management & Organization, 2 Crossref	
29	aip.scitation.org	$_{8 \text{ words}} - < 1\%$

30	erepo.usiu.ac.ke	8  words - < 1%
31	journals.sagepub.com	8  words - < 1%
32	i-rep.emu.edu.tr:8080 Internet	8  words - < 1%
33	Ngo Hang-yue, Sharon Foley, Raymond Loi. "Work role stressors and turnover intentions: a study of professional clergy in Hong Kong", The International Human Resource Management, 2005 Crossref	8 words — < 1% Journal of
34	Career Development International, Volume 18, Issue 7 (2013-11-30) Publications	7 words — < 1%

EXCLUDE QUOTES	ON	EXCLUDE MATCHES	OFF
EXCLUDE BIBLIOGRAPHY	ON		