

# **List of Observation for Teacher**

Give One-Take	Statements		Indicator		
One Technique	Statements	1	2	3	
1	Teacher greets and leads students to pray				
Pre-activities	Teacher checks students' attendance list				
	Teacher explains about descriptive text at glance		ķ.		
10	Teacher asked each learner in their own words		À		
	writes their idea in the Give One column	'n			
	When their give one column is full, teacher asked				
	the team stands. When all teams are standing, each	ď			
	learner puts up a hand and moves to find a new	-			
	learner		¥		
	Teacher asked the students to work In pairs,		f		
	learners each give one idea and take one idea.	j			
	Learners write the idea they received in their own				
While-activities	words in their Take One column				
	When their form is full, the teacher asked learners				
	stand at the side of the room offering to give one				
100	to anyone whose form is not yet full.	300	0		
1 lhm	When all learners have finished their forms,		6		
UNI	teacher asked them return to their teams and share	(	-	7	
	the ideas they have received. After that, they have				
	to write them down in the form of descriptive text				
	individually.				

	Teacher asked the students to conclude what they		
Post activities	have learnt in writing descriptive text		
	The teacher gives a motivation to the students		

# Criteria

- 1 : teacher's performace is good enough
- 2 : teacher's performance is good
- 3 : teacher's performance is very good

# **List of Observation for Students**

Give One-Take	Statements	Indicator		tor
One Technique	UNITED	1	2	3
3-	Students greet the teacher			
Pre-activities	Students respond the teacher's checking			
Tre-activities	attendance			
100	Students pay attention to the teacher	1	>	
Man	Each learner in their own words writes their idea	7	2	7)
LINIL	in the Give One column			1
While-activities	When their give one column is full, the team			
	stands. When all teams are standing, each learner			
	puts up a hand and moves to find a new learner			


	In pairs, learners each give one idea and take one idea. Learners write the idea they received in their		
	own words in their Take One column		
	When their form is full, learners stand at the side		
/ <	of the room offering to give one to anyone whose		
15	form is not yet full.		
10	When all learners have finished their forms, they		4
LU T	return to their teams and share the ideas they have	n	
> _	received. After that, they have to write them down		
-	in the form of descriptive text individually.		
2 /	Students conclude what they have learnt in writing		
Post activities	descriptive text		7
1 23	The students are given a motivation by the teacher		

# Criteria

1 : Students are less interested

: students are interested enough

: students are very interested



# **List of Observation for Teacher**


Give One-Take	Statements	Indicat		tor
One Technique	Statements 1	1	2	3
13	Teacher greets and leads students to pray			1
Pre-activities	Teacher checks students' attendance list			V
1 2	Teacher explains about descriptive text at glance		7	1
W T	Teacher checks students' attendance list	n		1
5 1	Teacher explains about descriptive text at glance			V
- /	Teacher asked the students to work In pairs,			V
72 /	learners each give one idea and take one idea.			
20	Learners write the idea they received in their own		×	
1	words in their Take One column		1	
While-activities	When their form is full, the teacher asked learners	J		V
	stand at the side of the room offering to give one			
)-	to anyone whose form is not yet full.			
	When all learners have finished their forms,			V
20	teacher asked them return to their teams and share			
no	the ideas they have received. After that, they have	1	2	
Uha	to write them down in the form of descriptive text	1	1	1
UNI	individually.	1		1
WATA.	Teacher asked the students to conclude what they			V
Post activities	have learnt in writing descriptive text			
	The teacher gives a motivation to the students			1

# **List of Observation for Students**

Give One-Take	Statements	In	dica	tor
One Technique	AS NECAL	1	2	3
/3	Students greet the teacher	1		V
Pre-activities	Students respond the teacher's checking attendance	1	1	
LU T	Students pay attention to the teacher			1
2 /	Each learner in their own words writes their idea in the Give One column		<b>V</b>	
3	When their give one column is full, the team stands. When all teams are standing, each learner puts up a hand and moves to find a new learner		1	V
While-activities	In pairs, learners each give one idea and take one idea. Learners write the idea they received in their own words in their Take One column	1		V
	When their form is full, learners stand at the side			1
200	of the room offering to give one to anyone whose form is not yet full.			
Mai	When all learners have finished their forms, they	Z	1	1
- UNI\	return to their teams and share the ideas they have received. After that, they have to write them down	(,		
	in the form of descriptive text individually.			
Post activities	Students conclude what they have learnt in writing			

descriptive text		
The students are given a motivation by the teacher		1






# A. Interview Guide with Teacher

No	Questions	Answers
1.	Why did you use Give One-Take One technique? Do you think that Give One-Take One technique appropriate used in teaching	50/
2.	writing descriptive text?  How about the students' responses when they	~
	taught by using Give One-Take One technique?	TAI
3.	Is Give One-Take One technique one of the technique that can motivate the students in	
	writing descriptive text?	3 - 1
4.	How is the students' writing when you used Give One-Take One technique?	83
5.	Do you think by using Give One-Take One technique will more effective in teaching writing descriptive text?	





### A. Interview Transcript with Teacher

The researcher : Assalamu'alaikum wr wb.

Teacher : Wa'alaikumsalam wr wb.

The researcher : Mohon maaf mengganggu waktunya ma'am. Nama saya

Setia Erliza mahasiswi Universitas Negeri Medan, jurusan

Bahasa dan Sastra Inggris. Saya ingin interview terkait

teknik yang ma'am gunakanb yaitu Give One-Take One.

Teacher : Baik. Silahkan.

The researcher : Mengapa ma'am menggunakan teknik Give One-Take

One? Apakah menurut ma'am teknik Give One-Take One

cocok digunakan untuk mengajarkan teks deslkriptif?

Teacher : Di dalam teks deskriptive ada namanya identification dan

description. Lalu ketika menggunakan teknik Give One-

Take One siswa akan menuangkan ide mereka yang mana

itu merupakan deskripsi sehingga saya rasa teknik ini

cocok untuk mengajar deskriptif.

The researcher : Bagaimana respon siswa ketika mereka diajarkan

menggunakan teknik Give One-Take One?

Teacher : responnya baik. Mereka sangat antusias dengan adanya

teknik ini.

The researcher : Apakah teknik give one-take one merupakan salah satu

Teknik yang dapat memotivasi siswa?

Teacher : Ya, Sangat memotivasi, karena mereka disini bekerja

dalam kelompok. Mereka berusaha menggali ide dan

mengembangkannya.

The researcher : Bagaimana dengan hasil tulisan siswa ma'am? Apakah

tulisan mereka menjadi lebih baik ketika ma'am menggunakan teknik Give One-take one?

Teacher

: hasil tulisan deskriptif mereka dengan adanya teknik ini bagus. Mereka bisa menambah vocab mereka dan mereka bisa mengembangkan ide dengan panduan informasi yang mereka dapat pada kolom take one yang didapat dari teman mereka. Mereka juga bisa sharing mengenai generic structure dan language features dari teks Deskriptif.

The researcher

: Apakah menurut ma'am teknik give one-take one lebih efektif digunakan untuk mengajarkan teks deskriptif?

Teacher

: ya, menurut saya teknik ini teknik yang efektifdan cocok untuk mengajar deskriptif.







The Score of Students' Writing Descriptive Text



No	Name of Students	Score
1.	Abdi Irwansyah Putra	80
2.	Adinda Apriyani	84
3.	Amanda Shyfa Zahara	84
4.	Arya Dwi Andika	82
5.	Asnida Husna	85
6.	Bagus Prayuda	86
7.	Dimas Ardiansyah	77
8.	Fajar Dwi Andika	84
9.	Fauzan Akram	85
10.	Fildza Aminah	85
11.	Gadis Maylani Putri	85
12.	Hafiz Zahidan	76
13.	Imanuddin	78
14.	Karina Utami	87
15.	M. Dafa Fahrizi	85
16.	Mhd. Balkis	76
17.	Muhammad Hadi Ichdinni	77
18.	Nabila Syawalia	86
19.	Nadya Anindy Rambe	87
20.	Navin	82
21.	Nazwa Artika	82
22.	Rangga Julianda	78
23.	Ridho Syahputra	85
24.	Salsa Afrya	83
25.	Satria Pratama	83
26.	Syafa Azahara	84
27.	Tio Ramadhani	83
28.	Wardah Ahsania	85
29.	Yusnaini Aulia	87
30.	Zaskia Nur Izmi	85






















# KEMENTERIAN RISET, TEKNOLOGI, DAN PENDIDIKAN TINGGI UNIVERSITAS NEGERI MEDAN



Jalan Willem Iskandar Psr V - Kotak Pos No.1589 - Medan 20221 Telepon (061) 6623942

Laman Phore Obsernimed acid E-mail lbs a unimed acid

## S U R A T T U G A S No. 328/UN33.2.6/LL/2019

Ketua Program Studi Pendidikan Bahasa Inggris FBS UNIMED menugaskan Saudam

t Nama : Dr. Masitowarni Siregar, M.Fd.

NIP : 19671102 199303 2 001 Pangkat / Gol : Penata Tk. 1 / III/d

Nama : Maya Oktora, S.Pd., M.Hum. NIP : 19801014 200812 2 001

Pangkat | Gol : Penata | III/e

sebagai Dosen Pembimbing Skripsi dari mahasiswa tersebut di bawah ini

Namu : Setia Erliza

NIM : 2151121051

Alamat : Jl. Gurila Gg. Kenanga No. 7

Telepon : 082285848131

lurusan : Bahasa dan Sastra Inggris

Prog. Studi : Pendidikan Bahasa Inggris / S-1

Demikianlah surat tugas ini diperbuat untuk dilaksanakan sebaik-baiknya.

Diketahui Oleh : Kema Jurusan

Bahasa dan Sastra Inggris

Medan, 26 Maret 2019 Ketua Program Studi

Nora Routo Dewi, S.Ed., S.M. M. U.

UNIVERSITY



#### KEMENTERIAN RISET, TEKNOLOGI DAN PENDIDIKAN TINGGI UNIVERSTAS NEGERI MEDAN FAKULTAS BAHASA DAN SENI

Jln. Willem Iskandar Pasar V-Kotak Pos No 1589-Medan 20221 Telepon (061) 6623942

Laman: http://fbs.unimed.ac.id E-mail:fbs/aunimed.ac.id

#### PENGESAHAN PERUBAHAN JUDUL SKRIPSI

Judul skripsi yang telah ditetapkan atas nama ;

Nama

NIM

2151121051

Bahasa dan Sastra Inggris

Program Studi

Pendidikan Bahasa Inggris/S-I

"The Use of Give One-Take One Technique in Teaching

Writing Descriptive Text for Eight Grade Students of SMPN

8 Percut Sei Tuan"

Judul Baru

"The Use of Give One-Take One Technique in Teaching Writing Descriptive Text for The Eighth Grade Students of

SMPN 8 Percut Sci Tuan"

Mahnsiswa Ybs.

NIM. 2151121051

Dosen Pembimbing

Dr. Masitowarni Siregar, M.Ed. NIP. 19671102 199303-2 001

Dosen Pembimbing II.

Mava Oktora, S.Pd., M.Hum. NIP. 19801014 200812 2 001

Diketahui,

Dr. Masitowarni Siregar, M.Ed. NIP. 19671102 199303-2 001

## KEMENTERIAN RISET, TEKNOLOGI, DAN PENDIDIKAN TINGGI UNIVERSITAS NEGERI MEDAN



Jalan Willem Iskandar Psr.V - Kotak Pos No.1589 - Medan 20221 Telepon (061) 6623942

Laman: http://fbs.unimed.ac.id E-mail fbs/grunimed.ac.id

JUN33.2 17PL 7 2019 Permohonan Izin Penelitian

Yth, Kepala Dinas Pendidikan Kabupaten Deli Serdang Jl. Karya Asih No.1 Komp. Pemda Deli Serdang-Kota Lubuk Pakam

Bersama ini dengan hormat kami mohon kesediaan Saudara untuk mengizinkan mahasisw

NIM

Jurusan/ Program Studi : Bahasa dan Sastra Inggris/Pendidikan Bahasa Inggris

melaksanakan penelitian di SMP Negeri 8 Percut Sei Tuan.

Perlu kami beritahukan bahwa penelitian tersebut dilaksanakan dalam rangka memenuhi persyaratan penulisan skripsi dengan judul "The Use of Give One-Take One Technique in Teaching Writing Desciptive Text for the Eighth Grade Students of SMPN 8 Percut Sei Tuan"

Demikian kami sampaikan, atas izin dan kerjasamanya diucapkan terima kasih.

a.n. Dekan Wakil Dekan L

Dr. Wahyu/Tri Atmojo, M.Hum. NHB 19680708 199303 1 002

Kepala SMP Negeri 8 Percut Se

Ketua Jurusan / Sekretaris Jurusan

Ketua Program Studi



# PEMERINTAH KABUPATEN DELI SERDANG DINAS PENDIDIKAN

# UPT SATUAN PENDIDIKAN FORMAL SMP NEGERI 8 PERCUT SEI TUAN

Dusun XII Desa Sei Rotan, Kode Post 2037 E-Mail: smpneger8pst@gmail.com

Percut Sei Tuan, I-I September 2019

Kepada Yth Sdell Dekan Universitas Negeri Medan

JL Williem Iskandar Pasar V Medan Estate

Sehubungan dengan surat Dinas Pendidikan Kabupaten Deli Serdang 800/6206 SKR/2019, Tanggal 09 Agustus 2019. Perihal Permohonan Izin Penelitian dalam rangka penyelesaian Studi S-l-Bahasa dan Sastra Inggris/Pendidikan Bahasa Inggris Universitas Negeri Medan dengan Judul Skripsi " The Use of Give One-Take One Technique in Teaching Writing Desciptive Text for the Eighth Grade Student of SMPN 8 Percut Sei Tuan , dengan ini menerangkan:

SETIA ERLIZA Nama

Bahasa dan Sastra Inggris/ Pedidikan Bahasa Inggris

Adalah benar nama tersebut diatas telah melaksanakan Penelitian di SMP Negeri 8 Percut Sei Tuan, untuk melengkapi data-data Skripsi dalam rangka penyelesaian Studi S-1 Bahasa dan Sastra Inggris/ Pendidikan Bahasa Inggris Universitas Negeri Medan dengan Judul Skripsi "The Use of Give One-Take One Technique in Teaching Writing Desciptive Text for the Eighth Grade Student of SMPN 8 Percut Sei Tuan", pada tanggal 10 Agustus 2019 s/d 10 September 2019

enukian kami sampaikan atas perhatiannya kami ucapkan terima kasih

PAPT Saturn Pendidikan Formal



#### KEMENTERIAN RISET, TEKNOLOGI, DAN PENDIDIKAN TINGGI UNIVERSITAS NEGERI MEDAN

### FAKULTAS BAHASA DAN SENI

Ialan Willem Iskandar Psr.V - Kotak Pos No.1589 - Medan 20221

Laman: http://fbs.unimed.ac.id E-mail fbs@unimed.ac.id

Nomor 2Y93 /UN33.2.6/LL/2019

Hal Ujian Skripsi 24 Oktober 2019

Yth.

Dengan hormat, bersama ini kami undang Saudara agar hadir sebagai pembimbing skripsi, penguji, saksi, pengambil berita acara atas nama:

Nama Setia Erliza

Program Studi Pendidikan Bahasa Inggris Jurusan Bahasa dan Sastra Inggris

Judul Skripsi The Use of Give One-Take One Technique in Teaching Writing
Descriptive Text for the Eighth Grade Students of SMPN 8 Percut

Sei Tuan

ujian pada Hari/ Tanggal Pukul : 09.00 WIB - selesai Tempat Ruang 70.1.02

Demikian kami sampaikan. Atas perhatian dan kerjasama yang baik, kami ucapkan terima kasih.

Diketahui oleh Ketha Panitia Ujian

Dekan FBS

Sekretaris Panitia Ujian

Dr. Abdurahman Adisaputera, M. Flum.

Dr. Masitowarni Siregar, M.Ed. NIP. 19671102 199303 2 001

- Pembimbing Skripsi Wajib Hadir saat Pembukaan Sidang pada Pukul 08.45 WIB
- Pakaian Pembimbing Skripsi dan Penguji (Pria)
  - Pakaian rapi memakai dasi, atau

- Dekan FBS Unimed
   Wakil Dekan I FBS
- 3. Wakil Dekan II FBS
- 4. Wakil Dekan III FBS 5. Kabag, Tata Usaha FBS
- 6 Kasubbag, Akademik FBS
- Kambbag, Umum dan Sapara Akademik FBS

#### BIOGRAPHY

The author's name, is Setia Erliza. She was born in August 3<sup>rd</sup>, 1997 in Harapan Makmur. She is 22 years old. She is Indonesian and a Moslem. She is the yougest daughter of Solehan and Erna. Her parents live in Jl. Sultan Syarif Kasyim, Paket G, kec. Bagan Sinembah, Rokan Hilir, Riau. She has two sisters and two brothers. Her sisters' name are Suryani, S.Pd and Triadmida S.Pd. Her brothers' name are Irwansyah and Sutiansyah.

Her formal education was started from Kinder Garden on 2002 in TK. Dharma Pertiwi. Then she continued to study at SDN 010 Harapan Makmur in 2003-2009. Then she continued her study in SMP Negeri 1 Bagan Sinembah then graduated on 2012. Later, she continued to study at SMAN 1 Bagan Sinembah then finished in 2015. In 2019, she graduated from English and Literature department in Medan State University.

Medan, November 2019
The writer,

Setia Erliza

